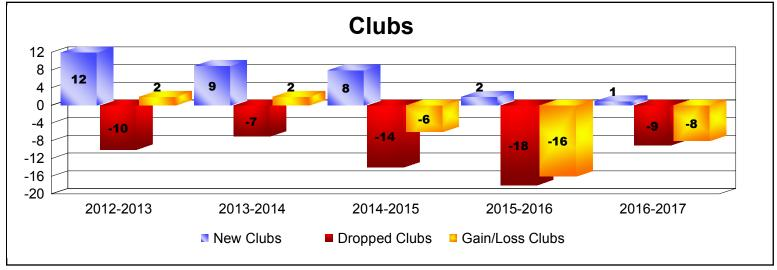
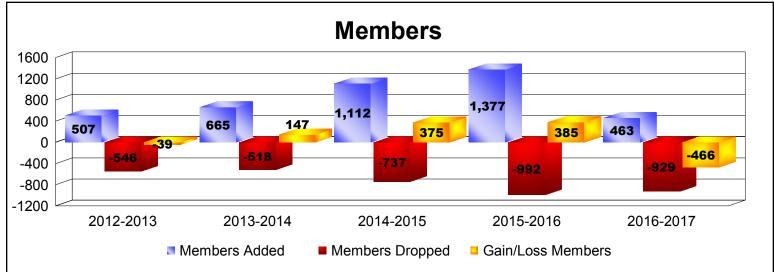
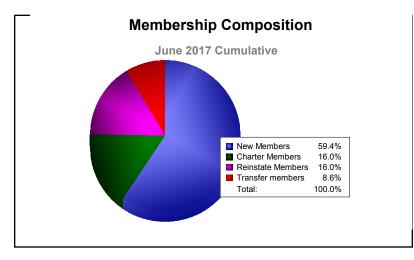
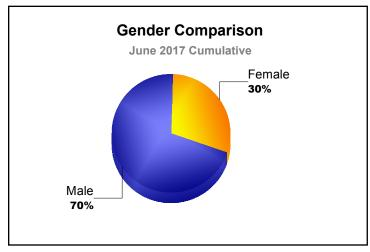
District 324A8 As of June 2017 Cumulative

Year	New Clubs	Dropped Clubs	Gain/ Loss Clubs	New Members	Charter Members	Reinstate Members	Transfer Members	Total Member Added	Total Members Dropped	Gain/ Loss Members
2012-2013	12	-10	2	194	265	35	13	507	-546	-39
2013-2014	9	-7	2	315	271	65	14	665	-518	147
2014-2015	8	-14	-6	620	442	26	24	1112	-737	375
2015-2016	2	-18	-16	657	389	276	55	1377	-992	385
2016-2017	1	-9	-8	275	74	74	40	463	-929	-466
Average	6	-12	-5	412	288	95	29	825	-744	80









MBR0065 Page 1 of 1 7/21/2017 12:51:17PM